















PUZZLE MADNESS

Daily Large Train Tracks Puzzle for Wednesday 15th November 2006

5 2 3 2 5 8 9 5 5 6 10 5

												3
												6
												8
												4
												4
												8
												7
												7
												7
												5
												1
												5