






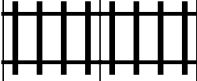
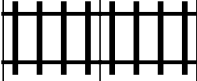







PUZZLE MADNESS

Daily Large Train Tracks Puzzle for Wednesday 20th December 2006

3 7 10 8 5 9 5 2 2 3 3 4

												1
												4
												10
												6
												5
												4
												9
												10
												5
												3
												4