














PUZZLE MADNESS

Daily Large Train Tracks Puzzle for Monday 29th May 2006

4	3	5	2	3	3	7	9	10	6	7	6	
												9
												4
												8
												8
												9
												4
												4
												6
												3
												3
												5
												2