












PUZZLE MADNESS

Daily Large Train Tracks Puzzle for Saturday 16th September 2006

5	8	6	3	5	3	5	4	5	6	5
										2
										3
										9
										7
										4
										2
										3
										6
										9
										5
										5