
















PUZZLE MADNESS

Daily Large Train Tracks Puzzle for Friday 22nd June 2007

1	2	5	7	8	6	9	9	5	6	5	2
											5
											3
											6
											5
											7
											4
											8
											6
											5
											6
											7
											3