






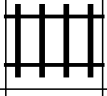






PUZZLE MADNESS

Daily Large Train Tracks Puzzle for Saturday 29th November 2008

4	5	5	8	5	5	7	3	6	5	3	
											4
											5
											6
											9
											3
											4
											7
											6
											6
											4
											2