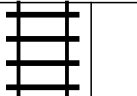





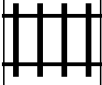


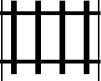




PUZZLE MADNESS

Daily Large Train Tracks Puzzle for Sunday 20th December 2009

6	2	5	7	5	7	7	3	5	6	3	
											1
											8
											8
											4
											5
											5
											7
											6
											6
											2
											4