
















PUZZLE MADNESS

Daily Large Train Tracks Puzzle for Wednesday 29th April 2009

2	6	8	8	7	6	6	5	4	4	3	4	
												1
												5
												9
												7
												10
												7
												6
												5
												6
												4
												3