















PUZZLE MADNESS

Daily Large Train Tracks Puzzle for Friday 11th June 2010

1 6 6 4 6 4 2 7 6 6 9 4

												9
												5
												4
												6
												5
												4
												4
												7
												6
												6
												5