


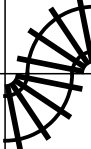














PUZZLE MADNESS

Daily Large Train Tracks Puzzle for Monday 20th September 2010

5	9	6	4	4	4	4	9	7	5	3	5	
												8
												6
												2
												5
												6
												4
												6
												9
												6
												5
												6
												2