











PUZZLE MADNESS

Daily Large Train Tracks Puzzle for Tuesday 15th November 2011

4	9	7	6	8	6	4	4	5	3	2	2	
												2
												6
												4
												3
												3
												7
												11
												10
												7
												2
												5