
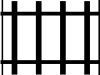























PUZZLE MADNESS

Daily Large Train Tracks Puzzle for Saturday 20th August 2011

5	7	7	5	5	4	4	6	6	6	3	2	
												1
												5
												3
												3
												5
												7
												10
												6
												7
												5
												8