










PUZZLE MADNESS

Daily Large Train Tracks Puzzle for Saturday 24th November 2012

4	11	6	3	6	6	5	9	3	3	1	3	
												3
												7
												4
												7
												5
												12
												4
												3
												2
												4
												9