


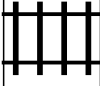











PUZZLE MADNESS

Daily Large Train Tracks Puzzle for Sunday 12th February 2012

4	5	6	6	3	8	6	3	3	4	7	
											2
											5
											3
											3
											8
											6
											4
											3
											7
											9
											5