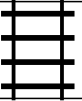




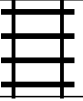
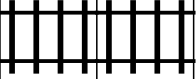






PUZZLE MADNESS

Daily Large Train Tracks Puzzle for Monday 16th April 2012

1	3	7	6	6	5	7	8	8	3	2	
											6
											8
											4
											4
											6
											4
											5
											4
											6
											7
											2