



















PUZZLE MADNESS

Daily Large Train Tracks Puzzle for Tuesday 28th August 2012

4	4	6	7	7	10	7	7	3	5	2	5	
												3
												5
												6
												3
												8
												6
												6
												7
												6
												9
												5
												3