















PUZZLE MADNESS

Daily Large Train Tracks Puzzle for Thursday 31st January 2013

4	9	7	5	9	7	5	3	3	4	4	
											1
											4
											8
											7
											4
											7
											5
											5
											7
											5
											3
											4