


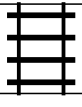













# PUZZLE MADNESS

Daily Large Train Tracks Puzzle for Wednesday 20th February 2013

4 6 6 3 3 5 4 4 7 10 8 6

												5
												6
												6
												2
												4
												5
												5
												5
												8
												8
												7
												5