














PUZZLE MADNESS

Daily Large Train Tracks Puzzle for Thursday 18th April 2013

6	6	5	8	7	5	6	3	2	7	6	4
											2
											4
											6
											8
											7
											4
											6
											4
											5
											9
											6
											4