














PUZZLE MADNESS

Daily Large Train Tracks Puzzle for Monday 13th May 2013

5	7	5	7	5	9	7	7	3	4	2	4	
												6
												2
												8
												7
												2
												3
												7
												8
												9
												5
												4
												4