















PUZZLE MADNESS

Daily Large Train Tracks Puzzle for Wednesday 8th January 2014

1	3	6	4	5	4	8	7	10	8	4	
											1
											9
											7
											6
											6
											3
											5
											2
											3
											9
											6
											3