
















PUZZLE MADNESS

Daily Large Train Tracks Puzzle for Friday 21st February 2014

2	8	4	3	5	5	8	9	10	4	2	
											1
											2
											2
											6
											8
											6
											7
											5
											6
											7
											7
											3