

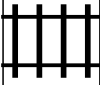












PUZZLE MADNESS

Daily Large Train Tracks Puzzle for Friday 28th February 2014

6	8	8	5	6	4	10	6	4	5	1	1	
												5
												5
												2
												5
												5
												6
												8
												10
												8
												5
												5