














PUZZLE MADNESS

Daily Large Train Tracks Puzzle for Monday 14th April 2014

3	4	9	8	4	1	6	6	7	6	6	5	
												8
												5
												7
												6
												7
												8
												7
												5
												3
												4
												2
												3