













PUZZLE MADNESS

Daily Large Train Tracks Puzzle for Friday 13th June 2014

2 4 4 5 4 7 7 5 6 4 7 5

												7
												5
												5
												5
												5
												3
												1
												6
												9
												7
												7