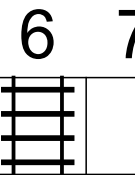














PUZZLE MADNESS

Daily Large Train Tracks Puzzle for Wednesday 13th August 2014

6	5	3	5	6	7	5	3	9	7	2	
											3
											6
											7
											6
											5
											6
											5
											5
											6
											5
											4