














PUZZLE MADNESS

Daily Large Train Tracks Puzzle for Wednesday 24th September 2014

4	6	3	4	8	6	5	6	9	4	5	5	
												6
												8
												8
												9
												6
												3
												6
												5
												4
												5
												2
												3