













PUZZLE MADNESS

Daily Large Train Tracks Puzzle for Sunday 15th November 2015

9	4	5	7	6	7	5	4	7	6	1	
											5
											4
											6
											4
											2
											7
											8
											3
											4
											7
											6
											5