














PUZZLE MADNESS

Daily Large Train Tracks Puzzle for Monday 7th December 2015

6	6	8	7	7	5	5	6	3	1	4	
											1
											8
											7
											3
											5
											6
											8
											9
											4
											4
											3