
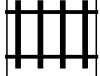















PUZZLE MADNESS

Daily Large Train Tracks Puzzle for Wednesday 18th March 2015

2	3	3	5	7	7	9	6	5	7	8	3	
												2
												6
												6
												3
												4
												6
												8
												6
												7
												6
												7
												4