




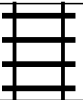



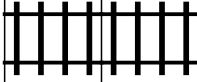






PUZZLE MADNESS

Daily Large Train Tracks Puzzle for Monday 10th August 2015

4	7	8	7	8	3	4	6	6	2	1
										1
										5
										4
										6
										8
										4
										3
										6
										5
										8
										6