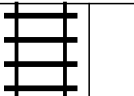












PUZZLE MADNESS

Daily Large Train Tracks Puzzle for Friday 19th February 2016

2	5	7	4	10	5	6	5	6	5	2	
											1
											3
											5
											7
											4
											8
											7
											5
											7
											5
											5