













PUZZLE MADNESS

Daily Large Train Tracks Puzzle for Monday 8th February 2016

											2
											5
											7
											7
											6
											5
											4
											4
											5
											5
											5