












PUZZLE MADNESS

Daily Large Train Tracks Puzzle for Friday 8th July 2016

3 4 4 3 3 8 9 6 6 7 4 4

												2
												2
												2
												5
												9
												9
												11
												4
												8
												5
												4