











PUZZLE MADNESS

Daily Large Train Tracks Puzzle for Monday 20th February 2017

4	3	3	4	6	8	8	7	7	6	4	
											3
											4
											8
											6
											6
											3
											6
											7
											5
											3
											4
											5