












PUZZLE MADNESS

Daily Large Train Tracks Puzzle for Tuesday 16th May 2017

1	5	9	10	7	3	1	3	3	7	7
										7
										4
										7
										6
										6
										6
										6
										2
										3
										6
										3