













PUZZLE MADNESS

Daily Large Train Tracks Puzzle for Monday 24th December 2018

2	6	3	2	7	7	7	6	6	4	5	
											1
											7
											3
											5
											9
											2
											5
											6
											6
											6
											5