














# PUZZLE MADNESS

Daily Large Train Tracks Puzzle for Wednesday 14th February 2018

4 5 6 5 5 4 6 7 6 3 6

										2
										5
										6
										8
										9
										7
										1
										3
										6
										6
										4