







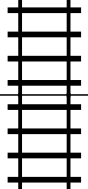





PUZZLE MADNESS

Daily Large Train Tracks Puzzle for Sunday 24th June 2018

3 2 2 3 5 5 8 6 7 7 8 5

												4
												7
												7
												8
												7
												6
												6
												3
												6
												4
												3