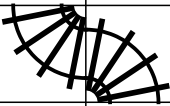












PUZZLE MADNESS

Daily Large Train Tracks Puzzle for Thursday 21st February 2019

3	2	5	3	2	6	7	6	6	8	7	
											2
											5
											4
											8
											4
											6
											4
											6
											7
											6
											3