













PUZZLE MADNESS

Daily Large Train Tracks Puzzle for Saturday 23rd March 2019

5	6	6	4	7	7	9	7	6	4	3	3
											4
											8
											6
											5
											7
											7
											3
											6
											3
											9
											6
											3