










PUZZLE MADNESS

Daily Large Train Tracks Puzzle for Monday 9th November 2020

6	6	5	6	5	2	2	7	6	6	4
										4
										2
										3
										4
										4
										7
										7
										7
										6
										5
										6