


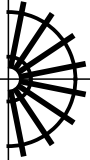











PUZZLE MADNESS

Daily Large Train Tracks Puzzle for Thursday 13th February 2020

5	6	5	4	4	5	6	9	9	5	5	
											3
											3
											7
											7
											8
											7
											5
											4
											3
											4
											6
											6