

















# PUZZLE MADNESS

Daily Large Train Tracks Puzzle for Saturday 21st March 2020

1	3	8	6	8	6	5	7	3	7	6	5
											3
											4
											5
											9
											6
											6
											2
											7
											6
											7
											8
											2