















PUZZLE MADNESS

Daily Large Train Tracks Puzzle for Sunday 21st February 2021

4	7	11	4	5	7	8	8	3	5	2	
											7
											6
											6
											3
											7
											7
											3
											8
											3
											6
											5
											3