
















PUZZLE MADNESS

Daily Large Train Tracks Puzzle for Saturday 12th June 2021

2	1	6	9	3	5	7	10	7	4	1
										3
										4
										6
										5
										3
										4
										6
										6
										7
										7
										4