
















PUZZLE MADNESS

Daily Large Train Tracks Puzzle for Tuesday 29th June 2021

4	5	5	3	7	9	7	3	2	8	10	3	
												6
												11
												9
												4
												6
												5
												7
												3
												4
												4
												4
												3