













# PUZZLE MADNESS

Daily Large Train Tracks Puzzle for Saturday 26th February 2022

2	2	9	5	2	1	8	8	6	7	6	
											3
											6
											8
											8
											6
											4
											5
											7
											6
											2
											1