













# PUZZLE MADNESS

Daily Large Train Tracks Puzzle for Saturday 16th July 2022

5	8	7	10	7	3	2	7	8	7	1	1	
												2
												5
												5
												6
												5
												6
												9
												7
												3
												5
												5
												8