












PUZZLE MADNESS

Daily Large Train Tracks Puzzle for Wednesday 22nd November 2023

6	3	3	4	5	4	7	4	8	9	3
										4
										4
										6
										8
										5
										4
										5
										3
										5
										7
										5